MINIMUM DISCLOSURE DOCUMENT AND GENERAL INVESTOR REPORT 30 September 2024

# LONG BEACH MANAGED PRESCIENT FUND



#### INVESTMENT AND RETURN OBJECTIVE

The Long Beach Managed Prescient Fund is an actively managed portfolio which aims to provide investors with long-term (3-5yrs) growth in capital. The Fund invests in global equities, bonds, cash, ETFs, listed property and may also invest in depository receipts and commodity ETFs. The fund will generally look to maximise its equity and foreign asset allowances in terms of Regulation 28.

#### **RISK INDICATOR**



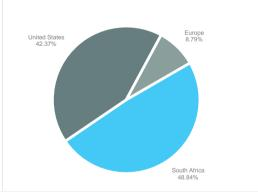
ANNUALISED PERFORMANCE (%)									
	Fund	Benchmark							
Since Incep.	226.2%	144.1%							
Since Incep. Annualised	10.8%	8.2%							
1 year	31.0%	18.7%							
2 years	28.6%	15.8%							
3 years	8.6%	10.4%							
5 years	12.9%	10.2%							
7 years	10.5%	8.0%							
10 years	11.3%	7.5%							
Highest rolling 1 year	51.1%	30.7%							
Lowest rolling 1 year *All performance figures are net of fees.	-25.3%	-10.5%							

## 

## RISK AND FUND STATS

Since inception (p.a.)		
	Fund	Benchmark
Alpha	2.55%	
Аірпа	2.55%	
Sharpe Ratio	0.29	0.29
Standard Deviation	16.51%	8.18%
Max Drawdown	-26.53%	-14.12%
% Positive Months	58.27%	64.03%

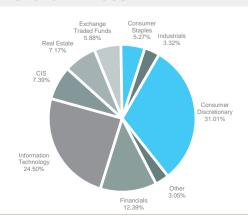
## **EQUITY REGIONAL ALLOCATION**



TOP 10 HOLDINGS	TOP	10	HOL	DINGS
-----------------	-----	----	-----	-------

Shaftesbury Capital Plc	8.9%
Cie Financiere Richemont Sa	8.7%
Naspers Ltd - N Shares	8.5%
Adyen Nv	7.3%
Shopify Inc	6.4%
Prescient Sa Income Provider Fund	5.8%
Cloudflare Inc	5.8%
Trade Desk Inc/The	5.0%
Hammerson Plc	3.8%
Airbnb Inc	3.7%
Total	63.9%

## SECTOR EXPOSURE



#### Fund Manager:

David Hansford CFA

#### Fund Classification:

South African Multi Asset High Equity

#### Benchmark:

ASISA Multi Asset High Equity Sector Average

#### JSE Code:

PPCA1

#### ISIN Number:

ZAE000176293

## Fund Size:

R192.7 m

#### No of Units:

51.219.900

## Unit Price:

326.24

## Inception Date:

07 March 2013

#### Minimum Investment:

R3 000 lump-sum R500 per month

#### Domicile:

South Africa

## Initial Fee:

0.00%

## Annual Management Fee:

1.25% (excl. VAT)

#### Performance Fee:

No. Long Beach Capital believes all investment performance should accrue to our clients.

## Fee Class:

A1

#### Fee Breakdown:

Management Fee	1.25%
Other Fees*	0.36%
Total Expense Ratio (TER)	1.61%
Transaction Costs (TC)	0.18%
Total Investment Charge (TIC)	1 700/

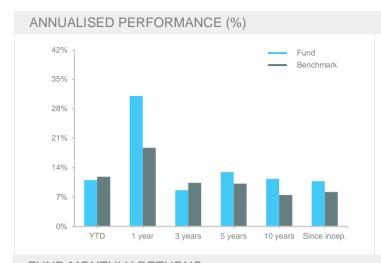
Total Investment Charge (TIC) 1.79%

\*Other fees includes underlying fee (where applicable): Audit Fees, Custody Fees, Trustee Fees and VAT

## Income Distribution:

The fund had no distribution for the year to 31 March 2024.

# LONG BEACH MANAGED PRESCIENT FUND



## **ASSET ALLOCATION**

	S.A	Foreign	Total
Equity	30.21	43.37	73.58
Property	16.07	0.00	16.07
Bonds	5.78	0.00	5.78
Commodity ETFs	2.35	0.00	2.35
Cash	2.14	0.06	2.20
Total	56.55	43.43	100.00

## **FUND MONTHLY RETURNS**

	JAN	FEB	MAR	APR	MAY	JUN	JUL	AUG	SEP	OCT	NOV	DEC	YTD
2013			-0.03%	-3.79%	2.67%	-6.54%	6.08%	5.40%	0.66%	2.19%	-0.92%	1.28%	6.51%
2014	4.66%	1.46%	1.17%	1.98%	-1.27%	0.63%	1.06%	-0.98%	-3.78%	-1.11%	3.61%	2.54%	10.09%
2015	0.18%	2.92%	0.66%	3.05%	-0.29%	-2.64%	5.42%	-1.58%	1.19%	8.26%	0.28%	0.75%	19.23%
2016	-4.11%	5.59%	5.17%	0.95%	-1.05%	1.67%	3.37%	0.60%	-2.40%	-8.11%	-0.28%	-2.77%	-2.20%
2017	3.33%	-1.39%	3.14%	4.89%	2.11%	-2.56%	5.40%	-1.62%	4.15%	5.96%	-4.04%	-2.27%	17.68%
2018	0.11%	-7.19%	-0.60%	5.39%	0.98%	8.00%	-3.40%	7.12%	-4.69%	-2.68%	-1.07%	-0.73%	0.05%
2019	2.55%	4.37%	1.33%	3.65%	-4.87%	2.84%	-1.27%	0.86%	0.78%	4.97%	-2.57%	-1.26%	11.45%
2020	1.46%	-9.90%	-3.23%	15.06%	2.39%	7.52%	2.64%	2.58%	-3.59%	-3.62%	10.35%	6.03%	28.25%
2021	1.73%	5.28%	-2.71%	3.31%	-1.34%	2.78%	1.66%	-0.90%	0.59%	3.49%	-0.66%	1.98%	15.97%
2022	-6.49%	-5.16%	-3.30%	-6.97%	-4.32%	-3.75%	11.87%	-2.84%	-7.52%	7.22%	-1.01%	-4.70%	-25.29%
2023	16.24%	6.67%	0.26%	0.36%	10.16%	1.20%	0.23%	-5.31%	-5.40%	-6.73%	21.69%	3.93%	47.34%
2024	1.37%	8.86%	1.76%	-6.86%	-0.90%	-0.06%	-1.12%	4.37%	3.88%				11.05%

Source: Performance calculated by Prescient Fund Services verified by the FSP Date: 30 September 2024

## LONG BEACH MANAGED PRESCIENT FUND

#### QUARTERLY INVESTMENT REPORT - Q3 2024

The Long Beach Managed Prescient Fund experienced a positive third quarter. The Long Beach Managed Prescient Fund is fully invested in global and SA equities and ETFs, UK property and SA fixed income. The companies in which the fund is invested are benefitting from structural growth trends including luxury goods, digital commerce and payments, on-demand mobility, travel and remote work, cloud computing and AI, cyber security, and digital advertising. The fund has adhered to its policy objective, and the fund's asset allocation is broadly similar to 30 June 2024.

**Market Environment:** The Federal Reserve delivered a long-expected decision to reduce interest rates and cut the federal funds rate by 50bp basis points in September. This move, aimed at sustaining economic growth amidst moderating inflation and a weakening labour market, lowered the federal funds rate to a range of 4.75% to 5%. The Fed is likely to cut rates further, with possibly one or two additional cuts of 25bp before the end of this year.

**South African Reserve Bank Rate Decision:** The South African Reserve Bank (SARB) cut its interest rate by 25 basis points to 8% in September 2024. This decision was influenced by the country's headline inflation falling to its lowest level in three years, with consumer inflation at 4.4%. The SARB had maintained the rate at 8.25% since May 2023, making this the first rate cut since 2020. The decision aligns with global trends of easing monetary policy to counteract economic slowdowns.

Portfolio Performance: The fund's equity holdings include Duolingo, Mercado Libre and DoorDash.

**Duolingo:** Duolingo is a mobile learning platform, with its flagship app being a popular way to learn languages. Duolingo reported impressive growth in the second quarter, with a 41% increase in revenue year-over-year to \$178.3m. The company also reported a 59% increase in daily active users to 34.1m and a 52% increase in paid subscribers to 8m. Duolingo's innovative product improvements and the successful rollout of its higher-priced subscription tier, Duolingo Max, have contributed to its good financial performance.

**Mercado Libre:** Mercado Libre continued its robust performance, reporting a 42% year-over-year increase in revenue to \$5.1 billion for the second quarter. The company's net income increased 103% to \$531m, with a net margin of 10.5%, reflecting enhanced operational efficiency and strong growth in gross merchandise volume (GMV) and total payment volume (TPV). Mercado Libre's strategic focus on technology and innovation has solidified its position as a leading e-commerce and financial services provider in Latin America.

**DoorDash:** DoorDash's total orders increased 19% to 635m in the 2Q2024, while gross order volume (GOV) increased 20% to \$19.7 billion, and revenue increased by 23% to \$2.6 billion. The company's net loss improved significantly, and adjusted EBITDA increased to \$430 million. DoorDash's focus on expanding local commerce and improving operational efficiency has contributed to its financial performance and growth potential. DoorDash recently introduced a Commerce Platform for merchants, where merchants can grow, run, and operate their businesses on their own channels, both in-store and online.

#### AWARDS

2020 Raging Bull Certificate for the Best South African Multi-Asset High Equity Fund for the 3 years to 31 December 2020. The full details and basis of the award are available from the manager.

#### DISCLAIMER

Collective Investment Schemes in Securities (CIS) should be considered as medium to long-term investments. The value may go up as well as down and past performance is not necessarily a guide to future performance. CIS's are traded at the ruling price and can engage in scrip lending and borrowing. The collective investment scheme may borrow up to 10% of the market value of the portfolio to bridge insufficient liquidity. A schedule of fees, charges and maximum commissions is available on request from the Manager. There is no guarantee in respect of capital or returns in a portfolio. A CIS may be closed to new investors in order for it to be managed more efficiently in accordance with its mandate. CIS prices are calculated on a net asset basis, which is the total value of all the assets in the portfolio including any income accruals and less any permissible deductions (brokerage, STT, VAT, auditor's fees, bank charges, trustee and custodian fees and the annual management fee) from the portfolio divided by the number of participatory interests (units) in issue. Forward pricing is used. The Fund's Total Expense Ratio (TER) reflects the percentage of the average Net Asset Value (NAV) of the portfolio that was incurred as charges, levies and fees related to the management of the portfolio. A higher TER does not necessarily imply a poor return, nor does a low TER imply a good return. The current TER cannot be regarded as an indication of future TER's, During the phase in period TER's do not include information gathered over a full year. Transaction Costs (TC) is the percentage of the value of the Fund incurred as costs relating to the buying and selling of the Fund's underlying assets. Transaction costs are a necessary cost in administering the Fund and impacts Fund returns. It should not be considered in isolation as returns may be impacted by many other factors over time including market returns, the type of Fund, investment decisions of the investment manager and the TER.

Where a current yield has been included for Funds that derive its income primarily from interest bearing income, the yield is a weighted average yield of all underlying interest-bearing instruments as at the last day of the month. This yield is subject to change as market rates and underlying investments change.

The Manager retains full legal responsibility for any third-party-named portfolio. Where foreign securities are included in a portfolio there may be potential constraints on liquidity and the repatriation of funds, macroeconomic risks, political risks, foreign exchange risks, tax risks, settlement risks; and potential limitations on the availability of market information. The investor acknowledges the inherent risk associated with the selected investments and that there are no guarantees. Please note that all documents, notifications of deposit, investment, redemption and switch applications must be received by Prescient by or before 13:00 (SA), to be transacted at the net asset value price for that day. Where all required documentation is not received before the stated cut off time Prescient shall not be obliged to transact at the net asset value price as agreed to. Funds are priced at either 3pm or 5pm depending on the nature of the Fund. Prices are published daily and are available on the Prescient website.

This portfolio operates as a white label fund under the Prescient Unit Trust Scheme, which is governed by the Collective Investment Schemes Control Act.

Performance has been calculated using net NAV to NAV numbers with income reinvested. The performance for each period shown reflects the return for investors who have been fully invested for that period. Individual investor performance may differ as a result of initial fees, the actual investment date, the date of reinvestments and dividend withholding tax. Full performance calculations are available from the manager on request.

The portfolio risk classification is Medium to Medium - High, these portfolios generally hold more equity exposure than low risk portfolios but less than high risk portfolios. In turn the expected volatility is higher than low risk portfolios, but less than high risk portfolios. Expected potential long term investment returns could therefore be lower than high risk portfolios due to lower equity exposure, but higher than low risk portfolios.

For any additional information such as fund prices, brochures and application forms please go to www.longbeachcapital.co.za.

## DISCLAIMER FOR FUND SPECIFIC RISK

**Default Risk:** The risk that the issuers of fixed income instruments may not be able to meet interest payments nor repay the money they have borrowed. The issuers credit quality is vital. The worse the credit quality, the greater the risk of default and therefore investment loss.

**Derivatives Risk:** The use of derivatives could increase overall risk by magnifying the effect of both gains and losses in a Fund. As such, large changes in value and potentially large financial losses could result.

**Developing Market (excluding SA) Risk:** Some of the countries invested in may have less developed legal, political, economic and/or other systems. These markets carry a higher risk of financial loss than those in countries generally regarded as being more developed.

Foreign Investment Risk: Foreign securities investments may be subject to risks pertaining to overseas jurisdictions and markets, including (but not limited to) local liquidity, macroeconomic, political, tax, settlement risks and currency fluctuations.

Interest Rate Risk:The value of fixed income investments (e.g. bonds) tends to be inversely related to interest and inflation rates. Hence their value decreases when interest rates and/or inflation rises

% Property Risk: Investments in real estate securities can carry the same risks as investing directly in real estate itself. Real estate prices move in response to a variety of factors, including local regional and national economic and political conditions, interest rates and tax considerations.

Currency Exchange Risk: Changes in the relative values of individual currencies may adversely affect the value of investments and any related income.

Geographic / Sector Risk: For investments primarily concentrated in specific countries, geographical regions and/or industry sectors, their resulting value may decrease whilst portfolios more broadly invested might grow.

**Derivative Counterparty Risk:** A counterparty to a derivative transaction may experience a breakdown in meeting its obligations thereby leading to financial loss.

Liquidity Risk: If there are insufficient buyers or sellers of particular investments, the result may lead to delays in trading and being able to make settlements, and/or large fluctuations in value. This may lead to larger financial losses than expected.

Equity Investment Risk: Value of equities (e.g. shares) and equity-related investments may vary according to company profits and future prospects as well as more general market factors. In the event of a company default (e.g. bankruptcy), the owners of their equity rank last in terms of any financial payment from that company.

#### GLOSSARY

**Annualised Performance:** Annualised performance shows longer term performance rescaled to a 1 year period. Annualised performance is the average return per year over the period. Actual annual figures are available to the investor on request.

NAV: The net asset value represents the assets of a Fund less its liabilities.

Alpha: Denotes the outperformance of the fund over the benchmark.

**Sharpe Ratio:** The Sharpe ratio is used to indicate the excess return the portfolio delivers over the risk free rate per unit of risk adopted by the fund.

Standard Deviation: The deviation of the return stream relative to its own average.

Max Drawdown: The maximum peak to trough loss suffered by the Fund since inception.

% Positive Month: The percentage of months since inception where the Fund has delivered positive return.

#### **INVESTMENT MANAGER**

Management Company: Prescient Management Company (RF) (Pty) Ltd., Registration number: 2002/022560/07 Physical address: Prescient House, Westlake Business Park, Otto Close, Westlake, 7945 Postal address: PO Box 31142, Tokai, 7966 Telephone number: 0800 111 899 E-mail: info@prescient.co.za Website: www.prescient.co.za

**Trustee:** Nedbank Investor Services, **Physical address:** 2nd Floor, 16 Constantia Boulevard, Constantia Kloof, Roodepoort, 1709 **Telephone number:** +27 11 534 6557 **Website:** www.nedbank.co.za

The Management Company and Trustee are registered and approved under the Collective Investment Schemes Control Act (No.45 of 2002). Prescient is a member of the Association for Savings and Investments SA.

Investment Manager: Long Beach Capital (Pty) Ltd, Registration number: 2004/032569/07 is an authorised Financial Services Provider (FSP no: 22265) under the Financial Advisory and Intermediary Services Act (No.37 of 2002), to act in the capacity as investment manager. This information is not advice, as defined in the Financial Advisory and Intermediary Services Act (No.37 of 2002). Please be advised that there may be representatives acting under supervision. Physical address: Block B, Silverwood, Silverwood Lane, Steenberg Office Park, Tokai 7945 Postal address: Block B, Silverwood, Silverwood Lane, Steenberg Office Park, PO Box 30067 Telephone number: 0800 111 899

Website: www.longbeachcapital.co.za